

Preprints are preliminary reports that have not undergone peer review. They should not be considered conclusive, used to inform clinical practice, or referenced by the media as validated information.

Achieving Maximum Speedup in Multi-level Acceleration for Massive Coronavirus Testing

Keqin Li (■lik@newpaltz.edu)

State University of New York https://orcid.org/0000-0001-5224-4048

Bo Yang (≤ bo_yang@hnu.edu.cn)

Hunan University of Finance and Economics https://orcid.org/0000-0003-3782-9093

Research Article

Keywords: Asymptomatic screening, coronavirus, group test, hierarchical pooling strategy, multi-level acceleration, optimization, speedup.

DOI: https://doi.org/10.21203/rs.3.rs-2679304/v1

License: (a) This work is licensed under a Creative Commons Attribution 4.0 International License. Read Full License

Achieving Maximum Speedup in Multi-level Acceleration for Massive Coronavirus Testing

Keqin Li

Department of Computer Science State University of New York New Paltz, New York 12561, USA *Email: lik@newpaltz.edu*

and

Bo Yang*

College of Information Technology and Management Hunan University of Finance and Economics Changsha, Hunan 410025, China *Email: bo_yang@hnu.edu.cn*

^{*}This is the author for correspondence.

Abstract

It is well and widely known that sample pooling could provide an effective and efficient way for fast coronavirus testing among massive asymptomatic individuals. The method of multi-level acceleration for asymptomatic COVID-19 screening has been introduced, and for one and two levels, the optimal group sizes have been obtained. However, there are still multiple challenges. First, it is not clear how to find the optimal group sizes for three or more levels. Second, there is lack of closed-form expressions for the optimal group sizes for two or more levels. Third, it is not clear how to determine the optimal number of levels. And last, it is not known what the maximum achievable speedup is. The motivation of this paper is to address all the above challenges. The optimization of a hierarchical pooling strategy includes its number of levels and the group size of each level. In this paper, based on multi-variable optimization and Taylor approximation, we are able to derive closed-form expressions for the optimal number of levels $d^* = \ln(1/\ln(1/q_0)) - 1$, the optimal group sizes $m_1^* = e^{d^*} = 1/(ep_0)$, $m_2^* = e^{d^*-1} = 1/(e^2p_0)$, ..., $m_{d^*}^* = e = 1/(e^{d^*}p_0)$, and the maximum possible speedup of a hierarchical pooling strategy of $1/(ep_0 \ln(1/p_0))$, where p_0 is the fraction of infected people. The above speedup is nearly a linear function of the reciprocal of p_0 , in the sense that it is asymptotically greater than any sub-linear function $(1/p_0)^{1-\varepsilon}$ of the reciprocal of p_0 for any small $\varepsilon > 0$. Using the results in this paper, we can quickly and easily predict the performance of an optimal hierarchical pooling strategy. For instance, if the fraction of infected people is 0.0001, an 8-level hierarchical pooling strategy can achieve speedup of nearly 400.

Keywords: Asymptomatic screening, coronavirus, group test, hierarchical pooling strategy, multilevel acceleration, optimization, speedup.

1 Introduction

1.1 Background

It is well and widely known that sample pooling could provide an effective and efficient way for fast coronavirus testing among massive asymptomatic individuals [2, 4]. Sample pooling strategies can save substantial time and resources compared to individual testing during epidemic surveillance and large-scale COVID-19 screening [15, 22]. It was reported that up to 89% fewer tests would be required for group size of 3 to 25 in a population of 150,000 with an infection prevalence of 1% [8]. It was also found that by pooling 384 samples into 48 groups, both an 8-fold increase in testing efficiency and an 8-fold reduction in test costs can be achieved [21]. The approach of sample pooling and group testing has been introduced [14, 18], adopted and applied [1, 5, 6, 10, 11, 23, 24], extensively studied [3, 8, 9, 12, 17, 19, 20, 21, 25], and reviewed [7, 16].

The method of multi-level acceleration for asymptomatic COVID-19 screening has been introduced in [13]. For one and two levels, the optimal group sizes were obtained in [13]. However, there are still multiple challenges. First, it is not clear how to find the optimal group sizes for three or more levels. Second, there is lack of closed-form expressions for the optimal group sizes for two or more levels. Third, it is not clear how to determine the optimal number of levels. And last, it is not known what the maximum achievable speedup is. The motivation of this paper is to address all the above challenges.

1.2 Contributions

The optimization of a hierarchical pooling strategy includes its number of levels and the group size of each level. In this paper, based on multi-variable optimization and Taylor approximation, we are able to derive closed-form expressions for the optimal number of levels $d^* = \ln(1/\ln(1/q_0)) - 1$, the optimal group sizes $m_1^* = e^{d^*} = 1/(ep_0)$, $m_2^* = e^{d^*-1} = 1/(e^2p_0)$, ..., $m_{d^*}^* = e = 1/(e^{d^*}p_0)$, and the maximum possible speedup of a hierarchical pooling strategy of $1/(ep_0 \ln(1/p_0))$, where p_0 is the fraction of infected people. The above speedup is nearly a linear function of the reciprocal of p_0 , in the sense that it is asymptotically greater than any sub-linear function $(1/p_0)^{1-\epsilon}$ of the reciprocal of p_0 for any small $\epsilon > 0$.

The paper is organized as follows. In Section 2, we describe the hierarchical pooling strategy and analyze its performance. In Section 3, we derive closed-form expressions for the optimal group sizes for one and two levels. We confirm their accuracy by comparing them with know solutions. In Section 4, we derive closed-form expressions for the optimal group sizes and the optimal number of levels. We also demonstrate numerical data. We conclude the paper in Section 5.

2 Hierarchical Pooling Strategy

In this section, we describe the hierarchical pooling strategy and analyze its performance.

2.1 Description of the Strategy

A hierarchical pooling strategy involves pooling samples from multiple people and works as follows. A *d*-level hierarchical pooling strategy (HPS_{*d*}) has $d \ge 1$ levels. The size of a level-*j* group is m_j , where $1 \le j \le d$. For convenience, a population of size *N* can be treated as a level-0 group of size $m_0 = N$. A level-*j* group is divided into level-(*j*+1) groups of size m_{j+1} , where $0 \le j \le d-1$. A level-*d* group cannot be further divided. It is clear that $m_0 > m_1 > m_2 > \cdots > m_d > 1$.

Algorithm 1: $HPS_d(j, S)$		
<i>Input</i> : A level j , $1 \le j \le d$; a set S of m_j samples.		
<i>Output</i> : A subset $P \subseteq S$ of positive samples.		
$P \leftarrow \emptyset;$	(1)	
Perform a group test for <i>S</i> ;	(2)	
if (the group test result of <i>S</i> is negative)	(3)	
return P;	(4)	
end if;	(5)	
$\mathbf{if} \ (j < d)$	(6)	
$n \leftarrow \lceil m_j/m_{j+1} \rceil;$	(7)	
Divide S into S_1, S_2, \dots, S_n ;	(8)	
for $k \leftarrow 1$ to n do	(9)	
$P_k \leftarrow \mathrm{HPS}_d(j+1,S_k);$	(10)	
$P \leftarrow P \cup P_k;$	(11)	
end for;	(12)	
else	(13)	
for (each sample $s \in S$) do	(14)	
Test s;	(15)	
if (the test result of <i>s</i> is positive)	(16)	
$P \leftarrow P \cup \{s\};$	(17)	
end if;	(18)	
end for;	(19)	
end if;	(20)	
return P.	(21)	

Algorithm 1 gives a recursive description of the HPS_d procedure. On level *j*, a group test is performed for a level-*j* group (which is divided from a level-(*j* - 1) group) of size m_j (line 2). If the test result of a level-*j* group of m_j samples is negative, we know that all the individual samples in the group are negative (lines 3–5). If the test result of a level-*j* group of m_j samples is positive, where $1 \le j \le d - 1$, then the m_j samples proceed to level *j*+1, i.e., they are divided into level-(*j*+1) groups of size m_{j+1} , which are processed by using the same HPS_d procedure (lines 7–12). One level *d*, the individual samples of a level-*d* group are tested one by one without sample pooling (lines 14–19).

2.2 Analysis of the Strategy

Let us define the following variables.

- p_0 : the probability that the test result of one individual is positive.
- q_0 : the probability that the test result of one individual is negative.
- p_j : the probability that the test result of one level-*j* group is positive under the condition that the test result of a level-(j-1) group is positive, where $1 \le j \le d$.
- q_j : the probability that the test result of one level-*j* group is negative under the condition that the test result of a level-(j-1) group is positive, where $1 \le j \le d$.
- T_j : the expected number of tests for one level-*j* group, where $1 \le j \le d$.
- T'_j : the expected number of tests for one level-*j* group under the condition that the test result of the level-*j* group is positive, where $1 \le j \le d$.

The following theorem gives p_j and q_j for all $1 \le j \le d$.

Theorem 1 For a d-level hierarchical pooling strategy, we have $q_1 = q_0^{m_1}$, $p_1 = 1 - q_1$, and

$$q_j = rac{q_0^{m_j} - q_0^{m_{j-1}}}{p_1 p_2 \cdots p_{j-1}},$$

and $p_j = 1 - q_j$, for all $2 \le j \le d$.

Proof. The equations for q_1 and p_1 are straightforward. As for q_j , where $2 \le j \le d$, we have

$$q_j = \frac{q_0^{m_j}(1 - q_0^{m_{j-1} - m_j})}{p_1 p_2 \cdots p_{j-1}} = \frac{q_0^{m_j} - q_0^{m_{j-1}}}{p_1 p_2 \cdots p_{j-1}},$$

where $p_1p_2 \cdots p_{j-1}$ is the probability that the test result of a level-(j-1) group is positive (i.e., the condition), which implies that the test results of all corresponding level-1, ..., level-(j-2) groups are positive; $q_0^{m_j}$ is the probability that all the m_j samples in a level-j group are negative (i.e., the test result of one level-j group is negative); and $(1 - q_0^{m_{j-1}-m_j})$ is the probability that at least one of the remaining $(m_{j-1} - m_j)$ samples in the same level-(j-1) group is positive (to keep the condition). The equations for p_j , where $2 \le j \le d$, are straightforward.

The following theorem gives closed-from expressions of p_j and q_j for all $2 \le j \le d$.

Theorem 2 For a d-level hierarchical pooling strategy, we have

$$p_j = \frac{1 - q_0^{m_j}}{1 - q_0^{m_{j-1}}},$$

and

$$q_j = \frac{q_0^{m_j} - q_0^{m_{j-1}}}{1 - q_0^{m_{j-1}}},$$

for all $2 \leq j \leq d$.

Proof. We can prove by induction on $j \ge 2$. First, it is easy to verify that the claim is correct for p_2 and q_2 . Next, we assume that the claim holds for p_2 and q_2 , ..., p_{j-1} and q_{j-1} . For q_j , we notice that

$$p_1 p_2 \cdots p_{j-1} = (1 - q_0^{m_1}) \left(\frac{1 - q_0^{m_2}}{1 - q_0^{m_1}} \right) \cdots \left(\frac{1 - q_0^{m_{j-1}}}{1 - q_0^{m_{j-2}}} \right) = 1 - q_0^{m_{j-1}}$$

by the induction hypothesis, which yields q_i and p_j .

Let $T_{\text{pooling}}(m_1, m_2, ..., m_d)$ be the expected number of tests of a *d*-level hierarchical pooling strategy. The following theorem gives $T_{\text{pooling}}(m_1, m_2, ..., m_d)$, and T_j and T'_j for all $1 \le j \le d$.

Theorem 3 For a d-level hierarchical pooling strategy, we have

$$T_{pooling}(m_1, m_2, ..., m_d) = \left(\frac{N}{m_1}\right) T_1,$$

$$T_j = q_j + (T'_j + 1) p_j = 1 + p_j T'_j, \quad 1 \le j \le d,$$

$$T'_j = \left(\frac{m_j}{m_{j+1}}\right) T_{j+1}, \quad 1 \le j \le d-1,$$

$$T'_d = m_d.$$

Proof. The equation for $T_{\text{pooling}}(m_1, m_2, ..., m_d)$ is straightforward. For a level-*j* group of samples, if the test result of the group is negative (which happens with probability q_j), only one test is required; if the test result of the group is positive (which happens with probability p_j), $T'_j + 1$ tests

are required, one for group test, and T'_j for proceeding to level j + 1. Hence, the expected number of tests for one level-j group is $T_j = q_j + (T'_j + 1)p_j = 1 + p_jT'_j$, for all $1 \le j \le d$. The equation for T'_j is straightforward for all $1 \le j \le d$.

The following theorem gives a closed-from expression of T_j for all $1 \le j \le d$.

Theorem 4 For a d-level hierarchical pooling strategy, we have

$$T_{j} = 1 + m_{j} \left(\frac{p_{j}}{m_{j+1}} + \frac{p_{j}p_{j+1}}{m_{j+2}} + \dots + \frac{p_{j}p_{j+1}\cdots p_{d-1}}{m_{d}} + p_{j}p_{j+1}\cdots p_{d} \right)$$

for all $1 \le j \le d$.

Proof. We can prove by induction on j = d, d - 1, ..., 1. First, it is easy to verify that $T_d = 1 + p_d T'_d = 1 + m_d p_d$. Next, we assume that the claim holds for T_{j+1} . For T_j , we have

$$T_{j} = 1 + p_{j}T_{j}'$$

$$= 1 + p_{j}\left(\frac{m_{j}}{m_{j+1}}\right)T_{j+1}$$

$$= 1 + p_{j}\left(\frac{m_{j}}{m_{j+1}}\right)\left(1 + m_{j+1}\left(\frac{p_{j+1}}{m_{j+2}} + \dots + \frac{p_{j+1}p_{j+2}\cdots p_{d-1}}{m_{d}} + p_{j+1}p_{j+2}\cdots p_{d}\right)\right)$$

$$= 1 + m_{j}\left(\frac{p_{j}}{m_{j+1}} + \frac{p_{j}p_{j+1}}{m_{j+2}} + \dots + \frac{p_{j}p_{j+1}\cdots p_{d-1}}{m_{d}} + p_{j}p_{j+1}\cdots p_{d}\right).$$

This proves the theorem.

Note that the number of tests without sample pooling is *N*. Therefore, the *speedup* of a *d*-level hierarchical pooling strategy is

$$S(m_1, m_2, ..., m_d) = \frac{N}{T_{\text{pooling}}(m_1, m_2, ..., m_d)} = \frac{m_1}{T_1}.$$

The biggest challenge is to find $m_1, m_2, ..., m_d$, such that $S(m_1, m_2, ..., m_d)$ is maximized. In fact, the number *d* of levels should also be optimized.

3 Closed-Form Expressions

In this section, we derive closed-form expressions for the optimal group sizes when d = 1 and d = 2.

The key method to derive closed-form expressions is to use the following approximation. For the function $f(x) = \ln x$, we use the Taylor approximation f(x) = f(1) + f'(1)(x-1) at 1, that is, $\ln x = x - 1$, or $x = \ln x + 1$, for $x \approx 1$. Letting $x = q_0^k$, we get

$$q_0^k = k \ln q_0 + 1 = 1 - k \ln(1/q_0).$$

The above equation is repeatedly used in this paper.

3.1 One-Level Acceleration

The following theorem gives closed-form expressions of the optimal group size and the maximum speedup when d = 1.

Theorem 5 When d = 1, the optimal group size is

$$m_1^* = \sqrt{\frac{1}{\ln(1/q_0)}}.$$

The speedup achieved is

$$\frac{m_1^*}{2} = \frac{1}{2}\sqrt{\frac{1}{\ln(1/q_0)}}.$$

Proof. For a one-level pooling strategy with group size m_1 , we have

$$T_1 = 1 + m_1 p_1 = 1 + m_1 (1 - q_0^{m_1}),$$

and

$$S(m_1) = \frac{m_1}{T_1} = \frac{1}{1 + 1/m_1 - q_0^{m_1}}$$

To find the optimal value of m_1 , we need to minimize

$$F(m_1) = \frac{1}{m_1} - q_0^{m_1} = \frac{1}{m_1} - 1 + m_1 \ln(1/q_0).$$

Note that

$$\frac{\partial F(m_1)}{\partial m_1} = -\frac{1}{m_1^2} + \ln(1/q_0) = 0,$$

which gives the optimal group size m_1^* as

$$m_1^* = \sqrt{\frac{1}{\ln(1/q_0)}}.$$

Furthermore, we have the optimal speedup

$$S(m_1^*) = \frac{1}{1 + 1/m_1^* - q_0^{m_1^*}} = \frac{1}{1/m_1^* + m_1^* \ln(1/q_0)} = \frac{1}{2} \sqrt{\frac{1}{\ln(1/q_0)}} = \frac{m_1^*}{2}.$$

This proves the theorem.

Table 1 shows the accuracy of the above closed-form expression of m_1^* (actually $\lfloor m_1^* \rfloor$) compared with the real optimal value of m_1 obtained in [13]. It is easily seen that our closed-form expression is very accurate.

<i>p</i> ₀	<i>m</i> ₁ [*] from [13]	m_1^* (closed-form)
10 ⁻¹	4	3
10^{-2}	11	10
10 ⁻³	32	32
10^{-4}	101	100
10^{-5}	317	316
10 ⁻⁶	1001	1000
10^{-7}	3163	3162

Table 1: Optimal Group Size for One-Level Pooling Strategy

3.2 Two-Level Acceleration

The following theorem gives closed-form expressions of the optimal group sizes and the maximum speedup when d = 2.

Theorem 6 When d = 2, the optimal group sizes are

$$m_1^* = \left(\frac{1}{\ln(1/q_0)}\right)^{2/3},$$

and

$$m_2^* = \left(\frac{1}{\ln(1/q_0)}\right)^{1/3}.$$

The speedup achieved is

$$\frac{m_1^*}{3} = \frac{1}{3} \left(\frac{1}{\ln(1/q_0)} \right)^{2/3}.$$

Proof. Let us consider a two-level pooling strategy with group sizes m_1 and m_2 . For a given m_1 , we have

$$\begin{aligned} T_1' &= \left(\frac{m_1}{m_2}\right) T_2 \\ &= \left(\frac{m_1}{m_2}\right) (1 + p_2 T_2') \\ &= \left(\frac{m_1}{m_2}\right) (1 + m_2 p_2) \\ &= \left(\frac{m_1}{m_2}\right) \left(1 + m_2 \left(\frac{1 - q_0^{m_2}}{1 - q_0^{m_1}}\right)\right) \\ &= m_1 \left(\frac{1}{m_2} + \frac{1 - q_0^{m_2}}{1 - q_0^{m_1}}\right). \end{aligned}$$

To minimize T'_1 , we need to minimize

$$F(m_2) = \frac{1}{m_2} + \frac{1 - q_0^{m_2}}{1 - q_0^{m_1}} = \frac{1}{m_2} + \frac{m_2}{m_1}.$$

Note that

$$\frac{\partial F(m_2)}{\partial m_2} = -\frac{1}{m_2^2} + \frac{1}{m_1} = 0,$$

which gives $m_2 = \sqrt{m_1}$.

To find the optimal value of m_1 , we notice that

$$T_1' = m_1 \left(\frac{1}{\sqrt{m_1}} + \frac{1 - q_0^{\sqrt{m_1}}}{1 - q_0^{m_1}} \right) = m_1 \left(\frac{1}{\sqrt{m_1}} + \frac{\sqrt{m_1}}{m_1} \right) = 2\sqrt{m_1},$$

and

$$T_1 = 1 + p_1 T_1' = 2\sqrt{m_1}(1 - q_0^{m_1}) + 1.$$

The speedup can be treated as a function of m_1 :

$$S(m_1) = \frac{m_1}{T_1} = \frac{m_1}{2\sqrt{m_1}(1-q_0^{m_1})+1} = \frac{1}{2\sqrt{m_1}\ln(1/q_0)+1/m_1}.$$

We need to minimize

$$F(m_1) = 2\sqrt{m_1}\ln(1/q_0) + \frac{1}{m_1}.$$

Note that

$$\frac{\partial F(m_1)}{\partial m_1} = \frac{\ln(1/q_0)}{\sqrt{m_1}} - \frac{1}{m_1^2} = 0,$$

which gives

$$m_1^* = \left(\frac{1}{\ln(1/q_0)}\right)^{2/3},$$

and

$$m_2^* = \left(\frac{1}{\ln(1/q_0)}\right)^{1/3}$$

Furthermore, we have

$$S(m_1^*, m_2^*) = \frac{1}{2\sqrt{m_1^*}\ln(1/q_0) + 1/m_1^*} = \frac{1}{3} \left(\frac{1}{\ln(1/q_0)}\right)^{2/3} = \frac{m_1^*}{3}.$$

This proves the theorem.

Table 2 shows the accuracy of the above closed-form expressions of m_1^* and m_2^* (actually $\lfloor m_1^* \rfloor$ and $\lfloor m_2^* \rfloor$) compared with the real optimal values of m_1 and m_2 obtained in [13]. It is easily seen that our closed-form expressions are very accurate, especially when p_0 is small.

<i>p</i> ₀	(m_1^*, m_2^*) from [13]	(m_1^*, m_2^*) (closed-form)
10 ⁻¹	(8, 2)	(4, 2)
10 ⁻²	(25, 5)	(21, 5)
10 ⁻³	(106, 10)	(100, 10)
10 ⁻⁴	(476, 22)	(464, 22)
10 ⁻⁵	(2179, 46)	(2154, 46)
10 ⁻⁶	(10051, 100)	(10000, 100)
10 ⁻⁷	(46525, 215)	(46416, 215)

Table 2: Optimal Group Sizes for Two-Level Pooling Strategy

4 Multi-Level Acceleration

In this section, we derive closed-form expressions for the optimal group sizes and the optimal number of levels for a hierarchical pooling strategy.

The main result of this section is the following theorem, which gives closed-form expressions of the optimal number of levels, the optimal group sizes, and the maximum speedup for all $d \ge 1$.

Theorem 7 For all $d \ge 1$, the optimal number of levels is

$$d^* = \ln\left(\frac{1}{\ln(1/q_0)}\right) - 1.$$

The optimal group sizes are

$$m_j^* = \left(\frac{1}{\ln(1/q_0)}\right)^{(d^*+1-j)/(d^*+1)} = e^{d^*+1-j} = \frac{1}{e^j p_0},$$

for all $1 \le j \le d^*$. The speedup achieved is

$$\frac{m_1^*}{d^*+1} = \frac{1}{d^*+1} \left(\frac{1}{\ln(1/q_0)}\right)^{d^*/(d^*+1)},$$

which is actually

$$\frac{1}{\ln(1/\ln(1/q_0))} \left(\frac{1}{\ln(1/q_0)}\right)^{(\ln(1/\ln(1/q_0))-1)/\ln(1/\ln(1/q_0))},$$

or equivalently,

$$\frac{1}{\ln(1/\ln(1/(1-p_0)))} \left(\frac{1}{\ln(1/(1-p_0))}\right)^{(\ln(1/\ln(1/(1-p_0)))-1)/\ln(1/\ln(1/(1-p_0))))} = \frac{1}{ep_0 \ln(1/p_0)} = \frac{1}{ep_0 \ln(1/p_$$

The rest of the section is devoted to proving the above theorem.

4.1 Optimal Group Sizes

Now, let us consider a *d*-level hierarchical pooling strategy with group sizes $m_1, m_2, ..., m_d$. By Theorem 4, we know that

$$T_{\text{pooling}}(m_1, m_2, \dots, m_d) = N\left(\frac{1}{m_1} + \frac{p_1}{m_2} + \frac{p_1 p_2}{m_3} + \dots + \frac{p_1 p_2 \cdots p_{d-1}}{m_d} + p_1 p_2 \cdots p_d\right),$$

which is actually

$$T_{\text{pooling}}(m_1, m_2, \dots, m_d) = N\left(\frac{1}{m_1} + \frac{1 - q_0^{m_1}}{m_2} + \frac{1 - q_0^{m_2}}{m_3} + \dots + \frac{1 - q_0^{m_{d-1}}}{m_d} + (1 - q_0^{m_d})\right),$$

and approximately,

$$T_{\text{pooling}}(m_1, m_2, \dots, m_d) = N\left(\frac{1}{m_1} + \ln(1/q_0)\left(\frac{m_1}{m_2} + \frac{m_2}{m_3} + \dots + \frac{m_{d-1}}{m_d} + m_d\right)\right).$$

The above approximation makes it possible to derive the optimal group sizes in closed-form.

To minimize $T_{\text{pooling}}(m_1, m_2, ..., m_d)$, we need to minimize

$$F(m_1, m_2, \dots, m_d) = \frac{1}{m_1} + \ln(1/q_0) \left(\frac{m_1}{m_2} + \frac{m_2}{m_3} + \dots + \frac{m_{d-1}}{m_d} + m_d \right).$$

This requires

$$\begin{aligned} \frac{\partial F(m_1, m_2, \dots, m_d)}{\partial m_1} &= -\frac{1}{m_1^2} + \frac{\ln(1/q_0)}{m_2} = 0, \\ \frac{\partial F(m_1, m_2, \dots, m_d)}{\partial m_2} &= \ln(1/q_0) \left(-\frac{m_1}{m_2^2} + \frac{1}{m_3} \right) = 0, \\ \frac{\partial F(m_1, m_2, \dots, m_d)}{\partial m_3} &= \ln(1/q_0) \left(-\frac{m_2}{m_3^2} + \frac{1}{m_4} \right) = 0, \\ \vdots \\ \frac{\partial F(m_1, m_2, \dots, m_d)}{\partial m_{d-1}} &= \ln(1/q_0) \left(-\frac{m_{d-2}}{m_{d-1}^2} + \frac{1}{m_d} \right) = 0, \\ \frac{\partial F(m_1, m_2, \dots, m_d)}{\partial m_d} &= \ln(1/q_0) \left(-\frac{m_{d-1}}{m_d^2} + 1 \right) = 0. \end{aligned}$$

Solving the above equations, we get

$$\begin{split} m_d^* &= (m_{d-1}^*)^{1/2} = \left(\frac{1}{\ln(1/q_0)}\right)^{1/(d+1)},\\ m_{d-1}^* &= (m_{d-2}^*)^{2/3} = \left(\frac{1}{\ln(1/q_0)}\right)^{2/(d+1)},\\ m_{d-2}^* &= (m_{d-3}^*)^{3/4} = \left(\frac{1}{\ln(1/q_0)}\right)^{3/(d+1)}, \end{split}$$

:

$$m_2^* = (m_1^*)^{(d-1)/d} = \left(\frac{1}{\ln(1/q_0)}\right)^{(d-1)/(d+1)}$$

$$m_1^* = \left(\frac{1}{\ln(1/q_0)}\right)^{d/(d+1)},$$

which give

$$T_{\text{pooling}}(m_1^*, m_2^*, \dots, m_d^*) = N\left(\left(\ln(1/q_0) \right)^{d/(d+1)} + \ln(1/q_0) d\left(\frac{1}{\ln(1/q_0)} \right)^{1/(d+1)} \right) = N\left(\frac{d+1}{m_1^*} \right),$$

and the speedup is

$$S(m_1^*, m_2^*, \dots, m_d^*) = \frac{N}{T_{\text{pooling}}(m_1^*, m_2^*, \dots, m_d^*)} = \frac{m_1^*}{d+1} = \frac{1}{d+1} \left(\frac{1}{\ln(1/q_0)}\right)^{d/(d+1)}.$$

4.2 Optimal Number of Levels

To find the optimal number of levels, we view the speedup as a function of *d*:

$$S(d) = \frac{1}{d+1} \left(\frac{1}{\ln(1/q_0)}\right)^{d/(d+1)}$$

To maximize S(d), we need $\partial S(d)/\partial d = 0$, where

$$\frac{\partial S(d)}{\partial d} = \frac{1}{(d+1)^2} \left(\frac{1}{\ln(1/q_0)}\right)^{d/(d+1)} \left(\frac{1}{d+1} \ln\left(\frac{1}{\ln(1/q_0)}\right) - 1\right),$$

which gives the optimal number of levels d^* as

$$d^* = \ln\left(\frac{1}{\ln(1/q_0)}\right) - 1.$$

Algorithm 2: HPS Optimization

Input: p_0 .	
<i>Output</i> : $d^*, m_1^*, m_2^*, \dots, m_d^*$.	
Calculate $d^* = \lfloor \ln(1/\ln(1/(1-p_0))) - 1 \rceil;$	(1)
for $j \leftarrow 1$ to d^* do	(2)
Calculate $m_j^* = \lfloor (1/\ln(1/(1-p_0)))^{(d^*+1-j)/(d^*+1)} \rceil;$	(3)
end for;	(4)
return $d^*, m_1^*, m_2^*,, m_d^*$.	(5)

Algorithm 2 gives our method to find the optimal hierarchical pooling strategy with the optimal number of levels and the optimal group sizes.

4.3 The Maximum Speedup

The maximum achievable speedup of a hierarchical pooling strategy is a function of q_0 :

$$S(q_0) = \frac{1}{\ln(1/\ln(1/q_0))} \left(\frac{1}{\ln(1/q_0)}\right)^{(\ln(1/\ln(1/q_0))-1)/\ln(1/\ln(1/q_0))},$$

or equivalently, a function of p_0 :

$$S(p_0) = \frac{1}{\ln(1/\ln(1/(1-p_0)))} \left(\frac{1}{\ln(1/(1-p_0))}\right)^{(\ln(1/\ln(1/(1-p_0)))-1)/\ln(1/\ln(1/(1-p_0)))}$$

To simplify the above expression, let

$$x = \frac{1}{\ln(1/q_0)} = \frac{1}{\ln(1/(1-p_0))}$$

Then, we get $d^* = \ln x - 1$, and

$$S(p_0) = \frac{x^{1-1/\ln x}}{\ln x} = \frac{x}{(\ln x)x^{1/\ln x}}.$$

Notice that $x^{1/\ln x} = e$. Hence, we get

$$S(p_0) = \frac{x}{e \ln x}.$$

Since

$$\frac{1}{1-p_0} = 1 + p_0 + p_0^2 + \dots = 1 + p_0 + o(p_0),$$

and

$$\ln(1+y) = y - \frac{y^2}{2} + \frac{y^3}{3} - \cdots,$$

we have (by setting $y = p_0 + o(p_0)$)

$$\ln\left(\frac{1}{1-p_0}\right) = (p_0 + o(p_0)) - \frac{1}{2}(p_0 + o(p_0))^2 + \frac{1}{3}(p_0 + o(p_0))^3 - \dots = p_0 + o(p_0),$$

and $x = 1/p_0$. Therefore, we obtain

$$S(p_0) = \frac{1}{e p_0 \ln(1/p_0)}.$$

By using the above technique, we can have $m_{d^*}^* = e = 1/(e^{d^*}p_0), m_{d^*-1}^* = e^2 = 1/(e^{d^*-1}p_0), m_{d^*-2}^* = e^3 = 1/(e^{d^*-2}p_0), \dots, m_1^* = e^{d^*} = 1/(ep_0).$

We have proved Theorem 7.

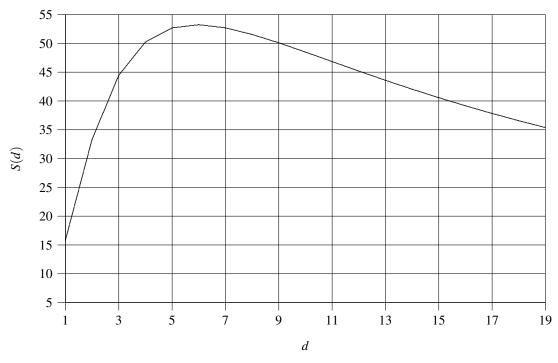


Figure 1: Speedup vs. number of levels ($p_0 = 0.001$).

4.4 Numerical Data

We now demonstrate some numerical data.

In Figure 1, for $p_0 = 0.001$, we show the speedup S(d) as a function of number of levels d. It can be observed that as d increases, S(d) also increases. However, to certain point, S(d) decreases as d further increases. It is clear that there is an optimal value of $d^* = 6$, such that S(d) is maximized.

In Table 3, for $p_0 = 10^{-1}, 10^{-2}, 10^{-3}, ..., 10^{-7}$, we demonstrate the optimal number of levels $\lfloor d^* \rfloor$, the corresponding optimal group sizes $\lfloor m_1^* \rfloor, \lfloor m_2^* \rceil, ..., \lfloor m_d^* \rceil$, and the maximum speedup achieved by the $\lfloor d^* \rceil$ -level hierarchical pooling strategy.

In Figure 2, for $q_0 = 0.900, 0.905, 0.910, ..., 0.995$, we show the maximum achievable speedup $S(q_0)$ of a hierarchical pooling strategy as a function of q_0 . It is observed that as q_0 increases, $S(q_0)$ increases very rapidly.

In Figure 3, we show the maximum achievable speedup $S(1/p_0)$ of a hierarchical pooling strategy as a function of the reciprocal of the fraction of infected people $1/p_0$:

$$S(1/p_0) = \frac{1/p_0}{e\ln(1/p_0)}.$$

It can be seen that $S(1/p_0)$ is nearly a linear function of $1/p_0$. Actually, although $S(1/p_0)$ is not really a linear function of $1/p_0$, it grows faster than any sub-linear function $(1/p_0)^{1-\varepsilon}$ for any small $\varepsilon > 0$.

p_0	$\lfloor d^* ceil$	$(\lfloor m_1^* \rceil, \lfloor m_2^* \rceil,, \lfloor m_d^* \rceil)$	Speedup
10^{-1}	1	(3)	1.55
10^{-2}	4	(37, 13, 5, 2)	7.96
10^{-3}	6	(368, 135, 50, 18, 7, 2)	53.23
10^{-4}	8	(3679, 1353, 498, 183, 67, 25, 9, 3)	399.40
10^{-5}	11	(36788, 13533, 4979, 1832, 674, 248, 91, 34, 12, 5, 2)	3195.35
10^{-6}	13	(367879, 135335, 49787, 18316, 6738, 2479, 912, 335, 123, 45, 17, 6, 2)	26627.99
10^{-7}	15	(3678794, 1353353, 497871, 183156, 67379, 24788, 9119, 3355, 1234, 454, 167, 61, 23, 8, 3)	228240.01

Table 3: Optimal Number of Levels, Optimal Group Sizes, and Maximum Speedup

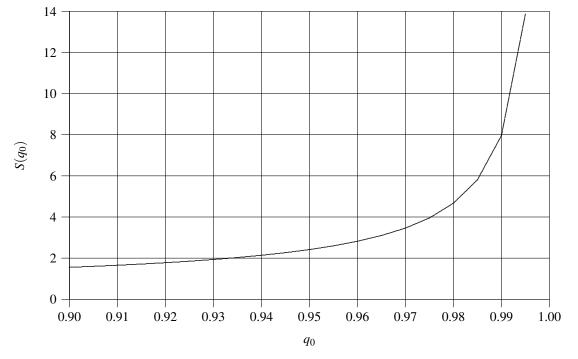


Figure 2: Speedup vs. (1 – the fraction of infected people).

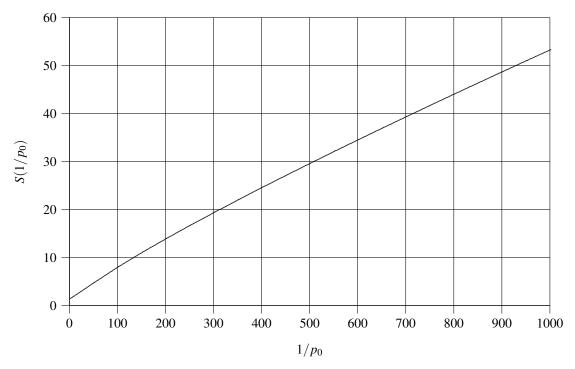


Figure 3: Speedup vs. the reciprocal of the fraction of infected people.

5 Concluding Remarks

We have successfully derived closed-form expressions for the optimal number of levels and the optimal group sizes of a hierarchical pooling strategy. These expressions enable us to achieve the maximum possible speedup (whose closed-form expression is also available) of a hierarchical pooling strategy. Using the results in this paper, we can quickly and easily predict the performance of an optimal hierarchical pooling strategy. For instance, if the fraction of infected people is 0.0001, an 8-level hierarchical pooling strategy can achieve speedup of nearly 400.

Acknowledgments

The work of Bo Yang was supported in part by the Scientific Research Key Project of Hunan Education Department under grant No. 19A077.

Disclosure Statement

The authors declare that there is no financial or non-financial competing interest.

References

- N. Barak, *et al.*, "Lessons from applied large-scale pooling of 133,816 SARS-CoV-2 RT-PCR tests," *Science Translational Medicine*, vol. 13, no. 589, 22 Feb 2021.
- [2] E. Bird, "Pooling samples could accelerate new coronavirus testing," Medical News Today, May 11, 2020. [Online]. https://www.medicalnewstoday.com/articles/ pooling-samples-could-accelerate-new-coronavirus-testing
- [3] V. Brault, B. Mallein, and J.-F. Rupprecht, "Group testing as a strategy for COVID-19 epidemiological monitoring and community surveillance," *PLOS Computational Biology*, vol. 17, no. 3, e1008726, March 4, 2021.
- [4] M. Broadfoot, "Coronavirus test shortages trigger a new strategy: group screening," *Scientific American*, May 13, 2020. [Online]. Available: https://www.scientificamerican.com/article /coronavirus-test-shortages-trigger-a-new-strategy-group-screening2/
- [5] A. M. Castellaro, *et al.*, "SARS-CoV-2 detection in multi-sample pools in a real pandemic scenario: A screening strategy of choice for active surveillance," *PLOS ONE*, April 1, 2022.
- Y. Chen, "Statistical methods for batch screening of input populations by stage and group in COVID-19 nucleic acid testing," medRxiv, doi: https://doi.org/10.1101/2020.04.02.20050914, April 28, 2020.
- [7] M. S. Costa, *et al.*, "Detection of SARS-CoV-2 through pool testing for COVID-19: An integrative review," *Journal of the Brazilian Society of Tropical Medicine*, vol. 54, 2021.
- [8] A. Deckert, T. Bärnighausen, and N. NA Kyei, "Simulation of pooled-sample analysis strategies for COVID-19 mass testing," *Bulletin of the World Health Organization*, vol. 98, no. 9, pp. 590-598, Sep 1, 2020.
- [9] E. Esteves, *et al.*, "Population wide testing pooling strategy for SARS-CoV-2 detection using saliva," *PLOS ONE*, January 28, 2022.
- [10] L. Fang, B.-Y. Jing, S. Ling, and Q. Yang, "FAST: A flexible, accurate and speedy test for COVID-19," medRxiv, doi: https://doi.org/10.1101/2020.06.04.20122473, June 16, 2020.
- [11] C. A. Hogan, M. K. Sahoo, B. A. Pinsky, "Sample pooling as a strategy to detect community transmission of SARS-CoV-2," Jama Network, April 6, 2020.
- [12] K. Li, "Pooling strategy optimization for accelerating asymptomatic COVID-19 screening," Research Square, June 9, 2020. https://www.researchsquare.com/article/rs-33986/v1.

- [13] K. Li, "Hierarchical pooling strategy optimization for accelerating asymptomatic COVID-19 screening," *IEEE Open Journal of the Computer Society*, vol. 1, pp. 276-284, 2020.
- [14] S. Lohse, T. Pfuhl, B. Berkó-Göttel, J. Rissland, T. Geißler, B. Gärtner, S. L. Becker, S. Schneitler, and S. Smola, "Pooling of samples for testing for SARS-CoV-2 in asymptomatic people," *The Lancet*, April 28, 2020.
- [15] K. Lokuge, E. Banks, S. Davis, L. Roberts, T. Street, D. O'Donovan, G. Caleo, and K. Glass, "Exit strategies: optimising feasible surveillance for detection, elimination, and ongoing prevention of COVID-19 community transmission," *BMC Medicine*, vol. 19, Article number: 50, 2021.
- [16] R. Millioni and C. Mortarino, "Test groups, not individuals: A review of the pooling approaches for SARS-CoV-2 diagnosis," *Diagnostics*, vol. 11, no. 1, 68, 2021.
- [17] L. Mutesa, *et al.*, "A pooled testing strategy for identifying SARS-CoV-2 at low prevalence," *Nature*, vol. 589, pp. 276–280, 2021.
- [18] Saarland University, "Virologists show that sample pooling can massively increase coronavirus testing capacity," Medical Xpress, April 29, 2020.
- [19] R. Sawicki, I. Korona-Glowniak, A. Boguszewska, A. Stec, and M. Polz-Dacewicz, "Sample pooling as a strategy for community monitoring for SARS-CoV-2," *Scientific Reports*, vol. 11, Article number: 3122, 2021.
- [20] H. Shani-Narkiss, O. D. Gilday, N. Yayon, and I. D. Landau, "Efficient and practical sample pooling for high-throughput PCR diagnosis of COVID-19," medRxiv, doi: https://doi.org/10.1101/2020.04.06.20052159, April 14, 2020.
- [21] N. Shental, *et al.*, "Efficient high-throughput SARS-CoV-2 testing to detect asymptomatic carriers," *Science Advances*, August 21, 2020.
- [22] S. Sun, Z. Xie, K. Yu, B. Jiang, S. Zheng, and X. Pan, "COVID-19 and healthcare system in China: challenges and progression for a sustainable future," *Globalization and Health*, vol. 17, Article number: 14, 2021.
- [23] B. J. Tromberg, *et al.*, "Rapid scaling up of Covid-19 diagnostic testing in the United States – the NIH RADx initiative," *The New England Journal of Medicine*, July 22, 2020.
- [24] C. M. Verdun, et al., "Group testing for SARS-CoV-2 allows for up to 10-fold efficiency increase across realistic scenarios and testing strategies," *Frontiers in Public Health*, vol. 9, 18 August 2021.

[25] I. Yelin, et al., "Evaluation of COVID-19 RT-qPCR test in multi sample pools," Clinical Infectious Diseases, vol. 71, no. 16, pp. 2073-2078, 15 October 2020.